

Australia has one of the best higher education systems in the world.

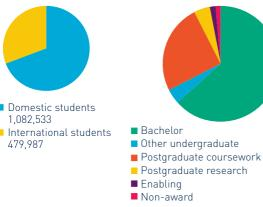
This handy data snapshot gives a sense of the profound economic, social and cultural contributions of Australia's world class universities.

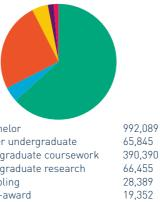
Catriona Jackson
Universities Australia
Chief Executive

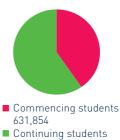


Our universities educated more than 1.4 million Australian and international students in 2018 and directly employed 130,000 full-time equivalent staff.

ALL ENROLLED STUDENTS 2018 = 1,562,520







930.666



Australia has 41 local universities (including a small specialist university) and two overseas institutions that operate here. All 37 of Australia's public universities are Universities Australia members, as are two of the four private universities.

UNIVERSITY SIZE BY NUMBER OF ENROLLED STUDENTS

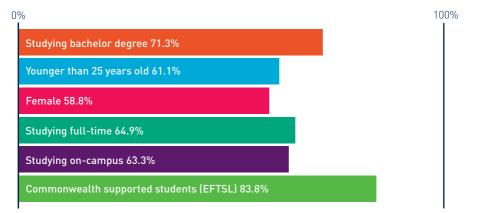


AVERAGE COMMONWEALTH GRANT SCHEME FUNDING PER STUDENT PLACE (EFTSL) IN 2018 \$11,210



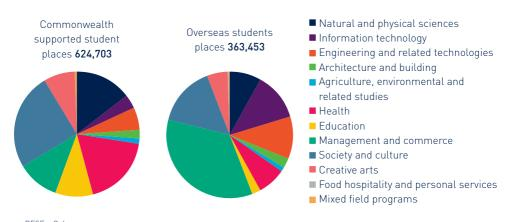
Australia has a diverse mix of 1.5 million students in our world class higher education system - more than 1.4 million of them at UA member universities.

DOMESTIC STUDENT PROPORTIONS BY CATEGORY 2018





COMMONWEALTH SUPPORTED AND INTERNATIONAL STUDENT PLACES, BY FIELD OF EDUCATION, 2018

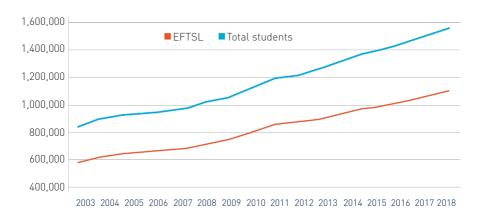


Source: DESE, uCube

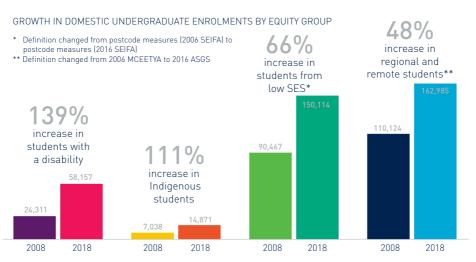


part-time around work and family responsibilities.

STUDENT ENROLMENTS AND EQUIVALENT FULL-TIME STUDENT LOAD (EFTSL)

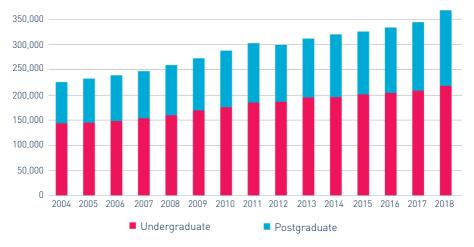








NUMBER OF AWARD COURSE COMPLETIONS FOR ALL STUDENTS, BY COURSE LEVEL



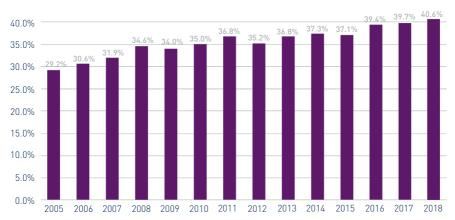


NUMBER OF AWARD COURSE COMPLETIONS FOR ALL STUDENTS, BY CITIZENSHIP CATEGORY





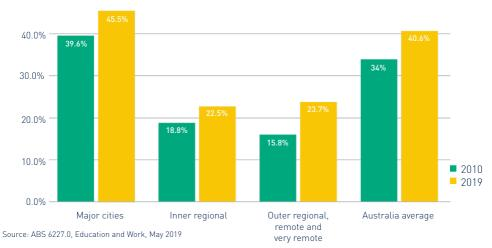
PROPORTION OF PEOPLE IN AUSTRALIA AGED 25-34 WITH A BACHELOR DEGREE OR HIGHER



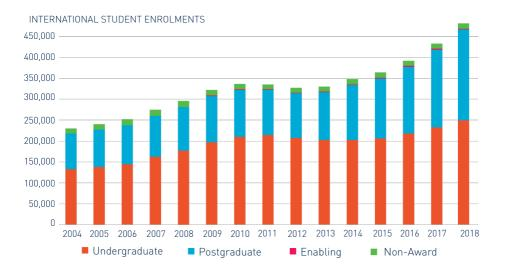
Source: ABS 6227.0, Education and Work, May 2019

People from major cities are twice as likely to hold a degree than those from regional and remote areas.

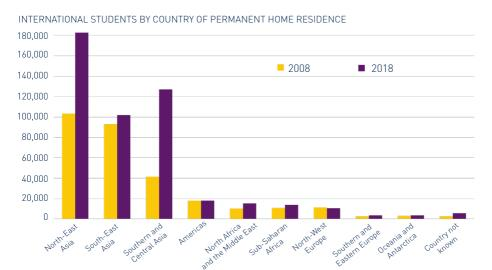
PROPORTION OF PEOPLE AGED 25-34 WITH A BACHELOR DEGREE OR HIGHER, BY REMOTENESS AREA











THE EDUCATION OF INTERNATIONAL STUDENTS IS **AUSTRALIA'S 4TH** LARGEST EXPORT BEHIND IRON ORE. **COAL AND** NATURAL GAS.



THE VALUE OF INTERNATIONAL EDUCATION EXPORTS



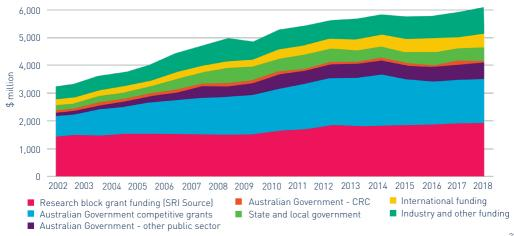
AUSTRALIA'S INTERNATIONAL EDUCATION SECTOR EXPORT IS VALUED AT \$40 BILLION A YEAR

EXPORT CONTRIBUTIONS OF INTERNATIONAL EDUCATION SECTOR, BY STATES (2018 - 19)



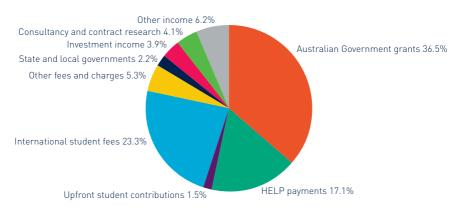


SOURCES OF UNIVERSITY RESEARCH INCOME (IN 2018 DOLLARS)





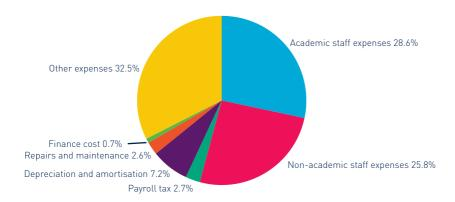
2017 TOTAL OPERATING REVENUE (\$32 BILLION)



Source: DESE 2019, Financial Report of Higher Education Providers, 2017.

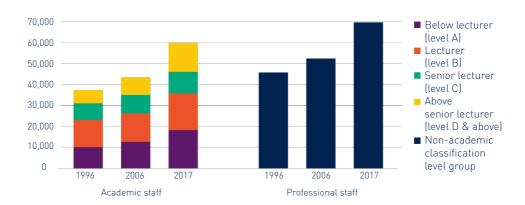


2017 TOTAL OPERATING EXPENDITURE (\$30 BILLION)





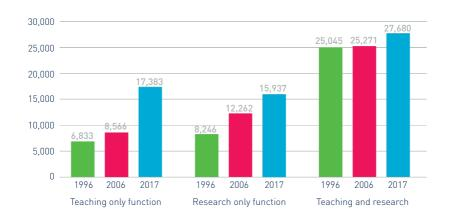
TOTAL ACADEMIC AND PROFESSIONAL STAFF, INCLUDING CASUAL STAFF (FULL-TIME EQUIVALENT)



Source: DESE, Selected Higher Education Statistics - Staff Data (various years)



NUMBER OF FULL-TIME EQUIVALENT ACADEMIC STAFF, BY FUNCTION



These figures are a reminder of the many ways in which our universities drive Australia's economic growth, extend the frontiers of human knowledge, make life-saving breakthroughs and help the nation to transition in an era of digital disruption.

Data as of 12 February 2020

The student data reported in this publication includes all higher education providers reporting their student data to Department of Education, Skills and Employment (DESE) through the Higher Education Information Management System (HEIMS). In 2018, 91 per cent of these higher education students studied at the 39 Universities Australia member universities.



Universities Australia

1 Geils Court, Deakin ACT 2600 T | (02) 6285 8100 universitiesaustralia.edu.au